# Vibration energy absorption in the whole-body system of a tractor operator

# Jan Szczepaniak<sup>1</sup>, Wojciech Tanaś<sup>2</sup>, Jacek Kromulski<sup>1</sup>

<sup>1</sup> Industrial Institute of Agricultural Engineering, Poznan, Poland <sup>2</sup> University of Life Sciences in Lublin, Poland

Szczepaniak J, Tanaś W, Kromulski J. Vibration energy absorption in the whole-body system of a tractor operator. Ann Agric Environ Med. 2014; 21(2): 399–402. doi: 10.5604/1232-1966.1108612

## Abstract

Many people are exposed to whole-body vibration (WBV) in their occupational lives, especially drivers of vehicles such as tractor and trucks. The main categories of effects from WBV are perception degraded comfort interference with activitiesimpaired health and occurrence of motion sickness. Absorbed power is defined as the power dissipated in a mechanical system as a result of an applied force. The vibration-induced injuries or disorders in a substructure of the human system are primarily associated with the vibration power absorption distributed in that substructure. The vibration power absorbed by the exposed body is a measure that combines both the vibration power dissipated in the human whole body system called Vibration Energy Absorption (VEA). The vibration power is calculated from the real part of the force-velocity cross-spectrum. The absorbed power in the frequency domain can be obtained from the cross-spectrum of the force and velocity. In the context of the vibration energy transferred to a seated human body, the real component reflects the energy dissipated in the biological structure per unit of time, whereas the imaginary component reflects the energy stored/released by the system. The seated human is modeled as a series/parallel 4-DOF dynamic models. After introduction of the excitation, the response in particular segments of the model can be analyzed. As an example, the vibration power dissipated in an operator has been determined as a function of the agricultural combination operating speed 1.39 – 4.16 ms<sup>-1</sup>.

#### Key words

vibration; whole body; human body model, power; absorption

# INTRODUCTION

Vehicle vibration has direct impact on human riding comfort, driver fatigue and safety.

Humans are most sensitive to whole body vibration under low-frequency excitation in the seated posture. Biodynamics of seated human subjects has been a topic of interest over the years, and a number of mathematical models have been established. The concept of absorbed energy was discussed in the mid-1960's by a group of scientists (Lee, Pradko), who presented results from investigations which indicated that the subjective experience of vibration is related to the amount of vibration energy absorbed by the body. Lidström showed that the prevalence of vibration-induced injuries is related to the amount of absorbed energy [1].

Biodynamic responses of the human body in sitting conditions have been widely measured under whole-body vibration. Vibration power absorption into the whole-body vibration system is one of the most important biodynamic measures that can be used to quantify the vibration exposure for assessing its potential effects. Although the exact relationship between the amount of absorbed power and the cell or tissue damage remains unknown, the vibration power absorption can be simply regarded as a physical measure of vibration-induced mechanical stimulus that acts directly on the cells and tissues

Knowledge of how vibration is transmitted to and through the human body can provide an important input to our understanding of human response to whole-body vibration.

Received: 19 June 2012; accepted: 16 March 2013

Vibration-induced injuries or disorders in a substructure of the human system are primarily associated with the vibration power absorption distributed in that substructure. The measures are most often expressed in terms of forcemotion relations at the driving-point, namely, mechanical impedance, apparent mass and absorbed power. The measured biodynamic responses have been used to identify critical frequency ranges associated with resonances of different body segments. A simple model that captures the essential dynamics of a seated human exposed to whole body vibration is the 4-DOF dynamic model of the human body developed by Wan and Schimmels, or by Boileau and Rakheja. After introduction of the excitation, the response in particular segments of the model can be analyzed. As an example, the operator's response has been determined for the agricultural combination tractor-soil cultivator. The biodynamic response has been determined as a function of the agricultural combination operating speed (5–15 km/h).

**Biomechanical modeling.** A number of biodynamic models have been proposed in the literature to estimate the magnitude of forces transmitted to particular subsystems within the body, to establish potential damage mechanisms, and to assess the tolerance to vibration under exposure to intense vibration levels. The human body in a sitting posture can be modeled as a mechanical system that is composed of several rigid bodies interconnected by springs and dampers [2].

In 1981, the International Organization for Standardization (ISO) published a parallel 2-DOF model for both sitting and standing positions. In 1995, Wan and Schimmels developed a series/parallel 4-DOF human dynamic model designed to match the response of seated humans exposed to vertical vibration. In this model, the seated human body was

Address for correspondence: Wojciech Tanaś, University of Life Sciences in Lublin, 20-950 Lublin, Akademicka 13, Poland e-mail: wojciech.tanas@up.lublin.pl

constructed with four separate mass segments interconnected by five sets of springs and dampers, with a total human mass of 60.67 kg. The four masses represent the following body segments: head and neck, upper torso, lower torso and thighs and pelvis. The arms and legs are combined with the upper torso and thigh, respectively [3]. The Boileau and Rakheja 4-DOF human-body model consists of four mass segments interconnected by four sets of springs and dampers with a total mass of 55.2 kg.

The model parameters were obtained by comparing simulation results with the results of experimental tests on human subjects. The topology of the 4-DOF models are illustrated in Figure 1, and the biomechanical parameters of the model are listed in Tables 1 and 2.

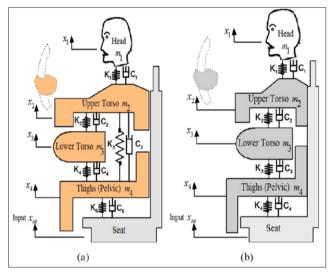


Figure 1. Biomechanical models: (a) Wan and Schimmels 4-DOF model; (b) Boileau and Rakheja 4-DOF model [4]

Table 1. Parameter values of the Wan and Schimmels 4-DOF model

| Biomechanical parameters         |                        |                         |  |  |  |  |
|----------------------------------|------------------------|-------------------------|--|--|--|--|
| Mass (kg)                        | Damping (kg/s)         | Stiffness (N/m)         |  |  |  |  |
| head m <sub>1</sub> = 4.17       | c <sub>1</sub> = 250   | k <sub>1</sub> = 134400 |  |  |  |  |
| lower torso m <sub>2</sub> = 15  | c <sub>2</sub> = 200   | k <sub>2</sub> = 10000  |  |  |  |  |
| upper torso m <sub>3</sub> = 5.5 | c <sub>3</sub> = 909.1 | k <sub>3</sub> =192000  |  |  |  |  |
| pelvis m <sub>4</sub> = 36       | c <sub>4</sub> = 330   | $k_4 = 20000$           |  |  |  |  |
|                                  | c <sub>5</sub> = 2475  | k <sub>5</sub> =49340   |  |  |  |  |

Table 2. Parameter values of the Boileau and Rakheja 4-DOF model

| I                                  | Biomechanical parameters |                         |  |
|------------------------------------|--------------------------|-------------------------|--|
| Mass (kg)                          | Damping (kg/s)           | Stiffness (N/m)         |  |
| head m <sub>1</sub> = 5.31         | c <sub>1</sub> = 400     | k <sub>1</sub> = 310000 |  |
| lower torso m <sub>2</sub> = 28.49 | c <sub>2</sub> = 4750    | k <sub>2</sub> = 183000 |  |
| upper torso m <sub>3</sub> = 8.62  | c <sub>3</sub> = 4585    | k <sub>3</sub> = 162800 |  |
| pelvis m, = 12.78                  | c, = 2064                | k <sub>4</sub> = 90000  |  |

**Estimation of biodynamic response characteristics.** There are two methods to solve system equations of motion; time domain and frequency domain. The system equations of motion for the model can be expressed in matrix form as follows:

$$[M]{\dot{x}}+[C]{\dot{x}}+[K]{x}={f}$$
(1)

where, [M], [C] and [K] are mass, damping, and stiffness matrices, respectively;  $\{f\}$  is the force vector due to external excitation. For Wan and Schimmels model:  $\{f\}=\{0,0,0,c_5\dot{x}_w+k_5x_w\}$ .

By taking the Fourier transformation of equation (1), the following matrix form of equation can be obtained:

$$\{X(j\omega)\} = [[K] - \omega^2[M] - j\omega[C]]^{-1}\{F(j\omega)\}$$

$$(2)$$

where,  $\{X(j\omega)\}\)$  and  $\{F(j\omega)\}\)$  are the complex Fourier transformation vectors of  $\{x\}\)$  and  $\{f\}\)$ , respectively, and  $\omega$  is the excitation frequency.

Vector  $X(j\omega) = \{X_1(j\omega), X_2(j\omega), X_3(j\omega), \dots, X_n(j\omega)\}$  contains complex displacement responses of n mass segments as a function of  $\omega$ .  $F(j\omega)$  consists of complex excitation forces on the mass segments as a function of  $\omega$  as well, and for the Wan Schimmels model is  $F(j\omega) = \{(0,0,0,(k_5+j\omega c_5)X_{se}(\omega))\}$  where  $X_{ca}(\omega)$  is the amplitude of input displacement excitation [3, 5].

The instantaneous power,  $P_{Tr}$ , transmitted to the human body during vibration can be calculated from the product of the force – F, and velocity – v, measured at the interface between the body and the vibrating surface. In this study, the velocity was obtained by integrating the measured acceleration time history.

The instantaneous power  $P_{Tr}$  transmitted to the structure is conventionally defined as:

$$P_{Tr} = F(t) \cdot v(t) = P_{Abs}(t) + P_{El}(t)$$
(3)

 $P_{Abs}(t)$  is the absorbed part of the power, accounting for the energy necessary for keeping pace with the energy dissipated through structural damping. The elastic power  $P_{El}(t)$  is continuously delivered to and removed from the structure during each period of excitation and averages zero for each sinusoidal cycle of motion. Thus, the time averaged absorbed power  $\langle P_{Abs} \rangle$  equals the transmitted power,  $\langle P_{Tr} \rangle$  i.e.

$$\langle P_{Abs} \rangle = \langle P_{Tr} \rangle = \langle F(t) \cdot v(t) \rangle \tag{4}$$

The power transmitted to the body can be calculated in the frequency domain from the cross-spectrum between the force and the velocity [6,7]. The real part of the transmitted power represents the power absorbed by the body [8, 9]:

$$P_{abs} = \operatorname{Re}\{G_{vF}(f)\}\tag{5}$$

where  $P_{abs}$  is the absorbed power,  $\operatorname{Re}\{G_{vF}(f)\}$  is the real part of the cross-spectrum between the velocity and the force. The absorbed power spectrum,  $P_{abs}$  has units of Nms<sup>-1</sup>Hz<sup>-1</sup>.

The imaginary part of the transmitted power represents the power that enters and leaves the body (i.e., there is energy exchange between the body and the vibrating surface during each cycle of motion).

The biological system with finite damping consumes the vibratory energy by means of relative motions between the tissues, muscles and skeletal systems, which is transformed into heat. It has been speculated that this dissipative component could be related to musculoskeletal disorders, while the restoring part relates to vibration comfort and perception [10].

The total power absorbed at each input interface was obtained by integrating the absorbed power spectra over the frequency range. **Vibration power absorption of agricultural combination operator.** The data used for identification of the power absorbed by the body was collected from a series of typical scenarios for operational driving conditions. The agricultural combination tractor-soil cultivator operates at different operating speeds (1.39; 2.08; 2.78; 3.47; 4.16 ms<sup>-1</sup>) [11].



Figure 2. Agricultural combination tractor-soil cultivator during field work

In order to study the energy content of the vibration transmitted to the whole body and to different body segments, a four-degree of freedom linear biodynamic models is selected to represent the body. The local absorbed powers and the total power absorption under different excitations (various working speeds) are calculated.

According to ISO2631 [12], the weighted value of acceleration  $a_w$  can be used to evaluate the human riding comfort of a man-agricultural combination system (ISO 2631–1,1997). The vector sum of weighted values of acceleration can be obtained thus:

$$(a_{w})_{wek} = \sqrt{[1,4(a_{w})_{x}]^{2} + [1,4(a_{w})_{y}]^{2} + [(a_{w})_{z}]^{2}}$$
(6)

**Table 3.** Vector-sum (root-sum-of-squares) vibration magnitude, the r.m.s. acceleration and vibration energy absorbed by the body during work with the aggregate at various working speeds

| No | Agricultural combination     | Weighted<br>value of   | Vector sum<br>of weighted<br>values of   | Absorbed power<br>by the body (pelvis)<br>in vertical direction [W] |                                       |
|----|------------------------------|--|--|---|---------------------------------------|
|    | speed<br>[ms <sup>-1</sup> ] | acceleration<br>in vertical<br>direction<br>(a <sub>w</sub> ) <sub>z</sub> | acceleration<br>in direction<br>'x', 'y' 'z'<br>(a <sub>w</sub> ) <sub>wek</sub> | Wan and<br>Schimmels<br>4-DOF model                                 | Boileau and<br>Rakheja<br>4-DOF model |
| 1  | 1.39                         | 0.3000   | 0.9131   | 13.58   | 9.42                                  |
| 2  | 2.08                         | 0.4287   | 1.1020   | 32.40   | 23.43                                 |
| 3  | 2.78                         | 0.5871   | 1.3114   | 68.57   | 51.36                                 |
| 4  | 3.47                         | 1.0082   | 1.7583   | 85.52   | 64.89                                 |
| 5  | 4.16                         | 1.1409   | 1.8409   | 97.75   | 87.98                                 |

Figures 3 and 4 show the spectrum of absorbed power measured at the pelvis during work with the aggregate at various working speeds

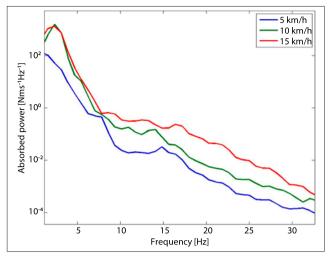


Figure 3. Wan and Schimmels 4-DOF model. Absorbed power measured at the pelvis during work with the aggregate at various working speed

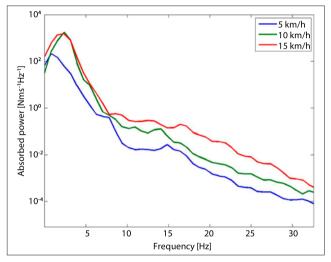


Figure 4. Boileau and Rakheja 4-DOF model. Absorbed power measured at the pelvis during work with the aggregate at various working speeds

### CONCLUSIONS

The concept of absorbed power as a measure for evaluation of WBV exposure opens a new area for research. A useful way to compare this concept with other measures of vibration exposure in relation to health effects would be to conduct epidemiological studies on different categories of professional drivers.

Knowledge of the structural model of the human operator allows determination of the dynamic characteristics of the model, and study of the energy flow between the elements of the model.

In the presenteds paper, the vibration energy absorption characteristics of a seated human exposed to vertical wholebody vibration are investigated under different agricultural combination speeds  $(1.39 - 4.16 \text{ ms}^{-1})$ .

During the field test of the agricultural unit, it was found that the whole body vibration was about 3 times higher in the vertical direction when working at a speed of 4.16 ms<sup>-1</sup> than at the speed of 1.39 ms<sup>-1</sup>. The vibration energy absorbed by the operator's body was also increased by increasing the driving speed of the agricultural combination.

#### Acknowledgement

This study was supported by the National Science Centre, Research Project No. N N313 789040.

## REFERENCES

- Lundström R, Homlund P. Absorption of energy during whole-body vibration exposure. Journal of Sound and Vibration. 1998; 215(4), 789–799.
- Cieślikowski B. Modelling of the vibration damping in an operator's seat system. TEKA Kom. Mot. Energ. Roln. OL PAN. 2009; 9: 24–31.
- 3. Liang CC, Chiang CF. A study on biodynamic models of seated human subjects exposed to vertical vibration. International Journal of Industrial Ergonomics 2006; 36: 869–890.
- Abbas W, Ossama BA, El-Azab MS, AMegahed AA. Application of Genetic Algorithms to the Optimal Design of Vehicle's Driver-Seat Suspension Model. Proceedings of the World Congress on Engineering; June 30 – July 2 2010; London, U.K.; p.1630–1635.
- Szczepaniak J, Kromulski J. Analysis of energy flow model in the biomechanical system human operator – agricultural combination. Journal of Research and Applications in Agricultural Engineering 2011; 56(4): 138–142.

- 6. Holmlund P. Absorbed power and mechanical impedance of the seated human exposed to whole-body vibration in horizontal and vertical directions. Ph.D. thesis, Umea University, Sweden, 1998.
- 7. Xie X. Absorbed power as a measure of whole body vehicular vibration exposure, PhD Thesis. Department of Mechanical Engineering, Concordia University Montreal, Quebec, Canada, 2001.
- Nawayseh N, Griffin MJ. Power absorbed during whole-body vertical vibration: Effects of sitting posture, backrest, and foot rest. Journal of Sound and Vibration 2010; 329: 2928–2938.
- Dong RG, Welcome DE, McDowell TW, Wu JZ, Schopper A. W. Frequency weighting derived from power absorption of fingers-handarm system under z<sub>h</sub>-axis vibration. Journal of Biomechanics 2006; 39: 2311–2324.
- Rakheja S, Mandapuram S, Dong RG. Energy Absorption of Seated Occupants Exposed to Horizontal Vibration and Role of Back Support Condition. Industrial Health 2008; 550–566.
- 11. Tajanowskij G, Tanas W. The analysis of regular wheel loadings distribution at a statically unstable running system if an agricultural machine on rough surface. Teka commission of motorization and power industry in agriculture – Polish Academy of sciences branch in Lublin 2010; 10: 464–474.
- 12. ISO 2631–1:1997\_Mechanical vibration and shock Evaluation of human exposure to whole-body vibration Part 1: General requirements.